# WIREPATH

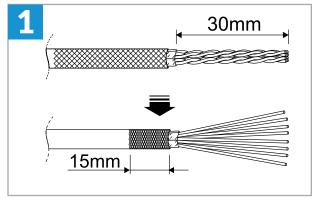
## **BULK WIRE**

# WP-CAT78-RJ45-SHLD Shielded Keystone

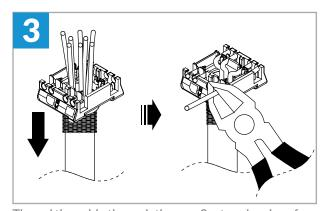
#### **Tools Needed:**

- Wire Cutters
- Flathead screwdriver

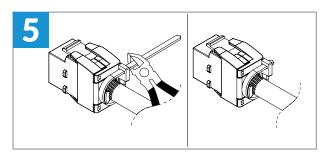
#### Installation



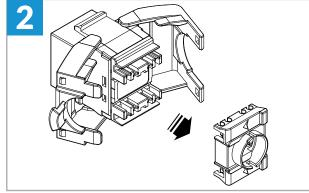
Remove 30mm of the cable jacket. Untwist and straighten the wires. Keep 15mm of the braid foil.



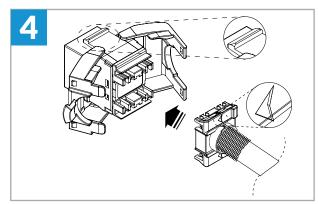
Thread the cable through the cap. Seat each color of wire into its matching cap position. Trim excess wire.



Wrap the supplied cable tie around the wired cap as shown, then tighten it. Trim the cable tie.

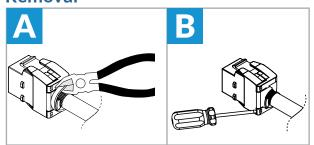


Open the clamps and remove the cap.



Check that the wired cap is aligned properly. Insert it into the keystopne and close the clamps.

### Removal



Cut the cable tie.

Insert a flathead screwdriver to unlock the clamps and remove.